

Cambridge International Examinations

Cambridge International General Certificate of Secondary Education

INFORMATION AND COMMUNICATION TECHNOLOGY

0417/03

Paper 3 Practical Test B

October/November 2016

MARK SCHEME
Maximum Mark: 8

Published

This mark scheme is published as an aid to teachers and candidates, to indicate the requirements of the examination. It shows the basis on which Examiners were instructed to award marks. It does not indicate the details of the discussions that took place at an Examiners' meeting before marking began, which would have considered the acceptability of alternative answers.

Mark schemes should be read in conjunction with the question paper and the Principal Examiner Report for Teachers.

Cambridge will not enter into discussions about these mark schemes.

Cambridge is publishing the mark schemes for the October/November 2016 series for most Cambridge IGCSE[®], Cambridge International A and AS Level components and some Cambridge O Level components.

® IGCSE is the registered trademark of Cambridge International Examinations.

This syllabus is approved for use in England, Wales and Northern Ireland as a Cambridge International Level 1/Level 2 Certificate.

CAMBRIDGE
International Examinations

[Turn over

© UCLES 2016

Page 2	Mark Scheme	Syllabus	Paper
	Cambridge IGCSE – October/November 2016	0417	03

No	Steps	Mark
1	Open and examine all the supplied web pages. Evaluate the efficiency of the markup for these pages and explain how improvements could be made.	[4]
	Valid positive or negative comment on efficiency 1 mark 1 mark 2 method of improving the efficiency 1 mark 2 mark 3 mark 3 mark 4 mark 4 mark 4 mark 5 mark 6 mark 6 mark 7 mark 7 mark 7 mark 7 mark 7 mark 7 mark 8 mark 8 mark 8 mark 9 mark	
	Example answer: Internal styles not efficient (for these pages)duplication of effort to create and edit Replace internal styles with an attached stylesheetonly have to edit the styles once	
2	Using a suitable software package, open the web page nov163gtb.htm Replace the text <i>A Candidate, ZZ</i> 999, 9999 with your name, Centre number and candidate number. Replace the text <i>Image A</i> with the image 163beach.jpg	[1]
	Beach image replaced text <i>Image A</i> in top cell 1 mark	
3	Replace the text <i>Image B</i> with the image 163logo.jpg Resize this image to 1000 pixels high by 380 pixels wide. Make sure that appropriate text is displayed if this image is not available.	[3]
	GTB logo replaced text <i>Image B</i> in right cell 1 mark Image resized to 380px wide by 1000px high 1 mark Appropriate Alt text attribute applied 1 mark	
4	Using the most appropriate image from 163img1.jpg to 163img8.jpg, replace the text: Image C with the image of a chef preparing food Image D with the image of an elephant ride Image E with the image of a river boat.	[3]
	Image C replaced with the image of a chef preparing food 1 mark Image D replaced with the image of an elephant ride 1 mark Image E replaced with the image of a river boat 1 mark	
5	Make the text Click here a hyperlink to return to the top of the page.	[3]
	Anchor with id name set above table in body section 1 mark Hyperlink reference set around the correct text 1 mark to this internal anchor 1 mark	

Page 3	Mark Scheme	Syllabus	Paper
	Cambridge IGCSE – October/November 2016	0417	03

No	Steps	Mark
6	Make the text <i>Hothouse Design</i> a hyperlink to send an email message to: hothouse-design@cie.org.uk with a subject line Web design enquiry	[5]
	Anchor from text Hothouse Design 1 mark href="mailto: 1 mark hothouse-design@cie.org.uk 1 mark ?subject= 1 mark Web design enquiry" 1 mark	
7	Set the name for a default target window to _self	[2]
	<pre><base target="_self"/></pre>	
8	Make the image of the elephant ride a hyperlink to the web page for the Goa Elephant Sanctuary to open in a new window called _blank Save the webpage.	[3]
	Anchor from image 163img4.jpg 1 mark href="nov163ges.htm" 1 mark target="_blank" 1 mark	
9	You need to test the website at this point. Explain in your evidence document what you would test in this website before it is uploaded to the internet.	[4]
	4 from:	
	Test internal links between pages Test internal anchor/hyperlink works Test mailto opens an email client Test mailto has correct recipient (hothouse-design@cie.org.uk) Test mailto has correct Subject line (Web design enquiry) Test alt text works for each image Test link to GES opens in a new window [Max 4]	

Page 4	Mark Scheme	Syllabus	Paper
	Cambridge IGCSE – October/November 2016	0417	03

No		Steps	Mark
10		tylesheet nov163ss.css for this stylesheet are:	[11]
	table	external border colour is FFFF66 internal border colour red FF, blue CC, green 66 visible solid lines external line width 4 pixels internal gridlines 2 pixels all collapsed cell padding 10 pixels cell spacing 10 pixels	
	table cells	cell padding 10 pixels cell spacing 10 pixels	
	unordered list	square bullet points	
	stylesheet. Save this styleshee table and td border-style:solid; padding:10px; spacing:10px table border-color:#FFF6 border-collapse:colla border-width:4px td border-width:2px; ul list-style-type:square Candidate details as	pse; 1 mark 1 mark C; 1 mark 1 mark 1 mark 1 mark	
11		saved in step 8 in your editing software. et saved in step 10 after the in-line styles.	[2]
	Stylesheet nov163ss	.css attached to webpage in <head> section after in-line styles. 1 mark</head>	
	Browser displays atta	ached stylesheet features 1 mark	
12	Save this file as a s and candidate numl	ftware package, load the file 163resort.csv preadsheet with the file name 163_ and your Centre number ber. For example, 163_ZZ999_9999 I file name which includes the file path, on the right in the	[1]
	Automated file name	with file path placed on right in header 1 mark	

Page 5	Mark Scheme	Syllabus	Paper
	Cambridge IGCSE – October/November 2016	0417	03

No	Steps	Mark
13	Insert 4 new rows before row 1.	[1]
	Correctly inserted rows 1 mark	
14	In cell A1 enter the title: Hothouse Design costs for the Goan Tourist Board	[1]
	Correctly inserted title 100% accurate 1 mark	
15	Merge cells A1 to G1. Format this cell to have a black background, with a white, 36 point, centre aligned, sans-serif font. Make sure all the text is fully visible.	[5]
	A1 to G1 merged and Centre aligned 1 mark Sans-serif font 1 mark white text, 36 point font 1 mark black background 1 mark Heading fully visible and may be wrapped. 1 mark	
16	In cell F3 enter the text Rate. In cell F4 enter 124.2 rupees.	[1]
	Text and numbers added accurately in the correct cells 1 mark	
17	Make the contents of cells in the rows starting with Resort and Number of rooms bold and underlined.	[1]
	Rows 5 and 26 bold and underlined 1 mark	
18	In cell D6 enter a function to look up, from the external file 163taluka.csv the <i>Taluka name</i> for this resort.	[6]
	=VLOOKUP() C6 as relative reference External file '163taluka.csv' Correct range !\$A\$2:\$B\$12 with absolute referencing 1 mark 2 ,False or ,0 1 mark	
19	In cell E6 enter a function to look up, from the external file 163taluka.csv the <i>Location</i> for this resort.	[4]
	=VLOOKUP(C6,) 1 mark External file '163taluka.csv' 1 mark Correct range !\$A\$2:\$C\$12 with absolute referencing 1 mark ,3,0 1 mark	

Page 6	Mark Scheme	Syllabus	Paper
	Cambridge IGCSE – October/November 2016	0417	03

No	Steps		Mark
20	In cell G6 enter a formula to calculate the advertising cost which is the research (entered in step 16) multiplied by: 25 if the resort has between 1 and 50 rooms 75 if the resort has more than 50 but less than 101 rooms 150 if the resort has more than 100 but less than 201 rooms 200 if the resort has more than 200 rooms	ate	[8]
	=F4 multiplied by (for all instances) as absolute cell reference 3 nested IFs Containing only relative cell references IF(F6<51,25,) IF(F6<101,75,) IF(F6<201,150,200)	1 mark 1 mark 1 mark 1 mark 1 mark 1 mark 1 mark	
21	In cell B27 enter a formula to add the number of rooms in that location in column A.	1	[4]
	=SUMIF() \$E\$6:\$E\$24 must be absolute referencing A27 must be relative referencing \$F\$6:\$F\$24 must be absolute referencing	1 mark 1 mark 1 mark 1 mark	
22	Replicate the formulae entered in steps 18, 19, and 20 for each resort. Replicate the formula entered in step 21 for each location.		[1]
	All 4 formulae replicated	1 mark	
23	Apply appropriate formatting to all cells		[1]
	Rate & Advertising cost column formatted to 2dp in rupees	1 mark	
24	Save and print the spreadsheet showing the formulae. Make sure: Your name, Centre number and candidate number are entered in an appropriate place on your spreadsheet it is in landscape orientation the row and column headings are displayed the contents of all cells are fully visible.		[2]
	Landscape orientation & contents of all cells fully visible Row and column headings displayed	1 mark 1 mark	
25	Print the spreadsheet showing the values. Make sure: it is in portrait orientation the printout fits on a single page the contents of all cells are fully visible.		[1]
	Printout fits on single portrait page and contents of all cells are fully visible	1 mark	

Page 7	Mark Scheme	Syllabus	Paper
	Cambridge IGCSE – October/November 2016	0417	03

No	Steps	Mark
26	Change the data model so that the resort <i>Sun Village</i> has an extra 50 rooms added.	
	Change made as specified 1 mark	
27	Save and print the spreadsheet showing the values: Make sure: it is in portrait orientation the printout fits on a single page the contents of all cells are fully visible.	[1]
	Printout fits on single portrait page and contents of all cells are fully visible 1 mark	

Page 8	Mark Scheme	Syllabus	Paper
	Cambridge IGCSE – October/November 2016	0417	03

Evidence Document

Question 1

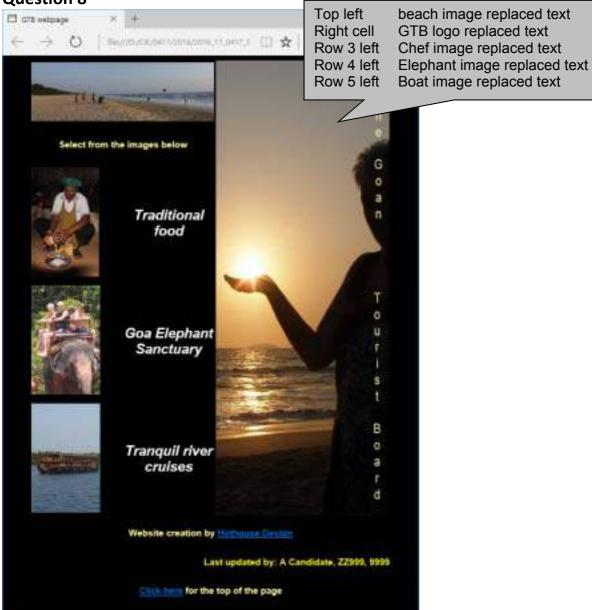
Valid positive or negative comment on efficiency	1 mark
with a reason	1 mark
One method of improving the efficiency	1 mark
with an explanation	1 mark

Example answer:
Internal styles not efficient (for these pages)...
...duplication of effort to create and edit

Replace internal styles with an attached stylesheet...

...only have to edit the styles once

Page 9	Mark Scheme	Syllabus	Paper
	Cambridge IGCSE – October/November 2016	0417	03



Page 10	Mark Scheme	Syllabus	Paper
	Cambridge IGCSE – October/November 2016	0417	03

4 from:

Test internal links between pages

Test internal anchor/hyperlink works

Test mailto opens an email client

Test mailto has correct recipient (hothouse-design@cie.org.uk)

Test mailto has correct Subject line (Web design enquiry)

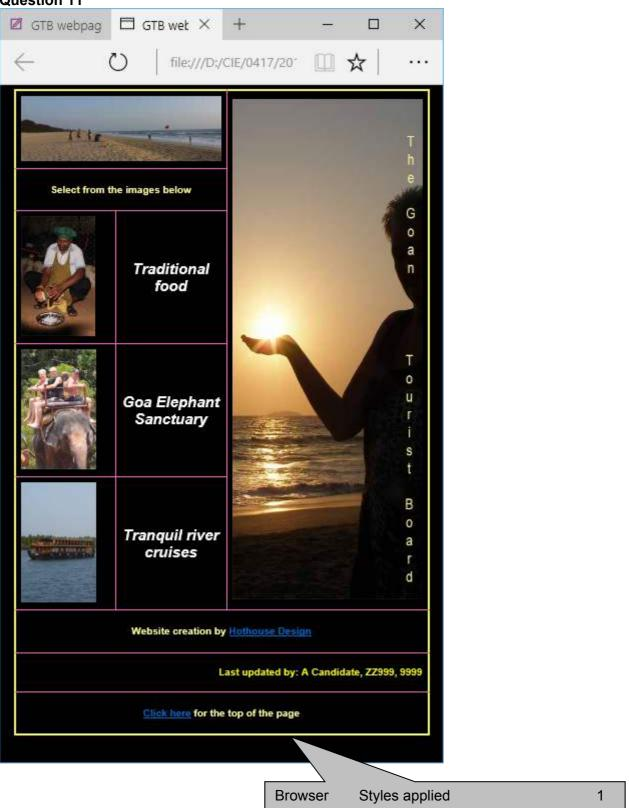
Test alt text works for each image

Test link to GES opens in a new window

[Max 4]

```
<u>File Edit Format View Help</u>
                  {border-style:solid;
table,td
                   padding:10px;
                   spacing:10px}
table
                  {border-color:#FFF66;
                   border-collapse:collapse;
                   border-width:4px;}
td
                  {border-color:#FF66CC;
                   border-width:2px;}
ul
                  {list-style-type:square;}
/*by A Candidate, ZZ999, 9999*/
                                               table,td
                                                           {border-style:solid;
                                                                                                 1
                                                            padding:10px;
                                                                                                 1
                                                            spacing:10px}
                                                                                                 1
                                                           {border-color:#FFF66;
                                                                                                 1
                                               table
                                                            border-collapse:collapse;
                                                                                                 1
                                                            border-width:4px;}
                                                                                                 1
                                               td
                                                           {border-color:#FF66CC;
                                                                                                 1
                                                            border-width:2px;}
                                                                                                 1
                                               ul
                                                           {list-style-type:square;}
                                                                                                 1
                                               Candidate details as a comment
                                               Use of table, td for efficient syntax for border-style 1
```

Page 11	Mark Scheme	Syllabus	Paper
	Cambridge IGCSE – October/November 2016	0417	03



Page 12	Mark Scheme	Syllabus	Paper
	Cambridge IGCSE – October/November 2016	0417	03

```
<!DOCTYPE html>
<html lang="en">
 <head>
  <meta http-equiv="Content-Type" content="text/html; charset=utf-8"/>
            {background-color:#000000;}
    body
    h1, h2
            {font-family:Helvetica, Arial, sans-serif;}
{color: #FFFFFF; font-style: italic; font-size: 30px; text-align: center}
           {font-family:Helvetica, Arial, sans-serif; font-size:20px}
    h2,h3
    h2
            {color:#FFFF00; text-align: right}
    h3
            {color: #FFFF99; text-align: center}
    table,td {border:0}
                                nov163ss.css
                                           in head after in-line styles
                                                               1
  </style>
  <link rel="stylesheet" href="nov163ss.css">
  <title>GTB webpage</title>
                                 base target = " self"
                                                                 1
  <base target=" self">-
                                 Placed in head section outside style tags
                                                                 1
</head>
<body>
                                                                1
                                 Anchor
                                         in body above table
  <a id="top"></a>-
  <img src="163beach.jpg" alt="">
                                   GTB logo
                                            380 wide & 1000 high
                                                                   1
    Appropriate ALT text
    <img src="163logo.jpg" height=1000 width=380 alt="Logo</pre>
image for the Goan Tourist Board">
    <h3>Select from the images below</h3>
    <img src="163img7.jpg" alt="">
    <h1>Traditional food</h1>
                                Anchor
                                         from Elephant image (163img4)
                                                                1
    href="nov163ges.htm"
                                                                1
   target="_blank"
   \langle t.d \rangle
                            target=" blank"><img
     <a
          href="nov163ges.htm"
                                                src="163img4.jpg"
alt=""></a>
    <h1>Goa Elephant Sanctuary</h1>
    <+d>>
      <img src="163img6.jpg" alt="">
```

Page 13	Mark Scheme	Syllabus	Paper
	Cambridge IGCSE – October/November 2016	0417	03

1

1

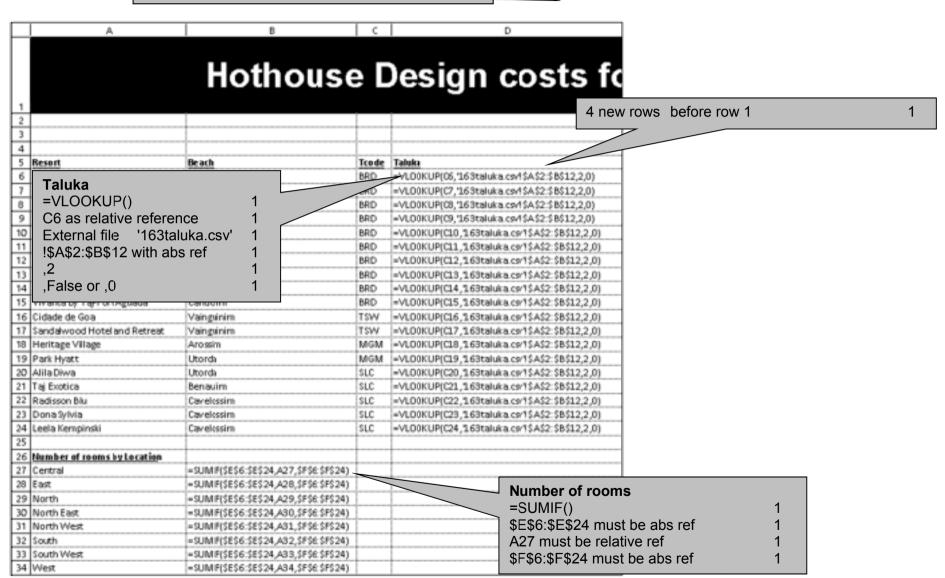
```
Hyperlink
                                           From Hothouse Design only
    href="mailto:
     <h1>Tranquil river cruises</h1>
                                           hothouse-design@cie.org.uk
    ?subject=
   Web design enquiry"
   <h3>Website creation by <a href="mailto:hothouse-
design@cie.org.uk?subject=Web%20design%20enquiry">Hothouse Design</a></h3>
    <h2>Last updated by: A Candidate, ZZ999, 9999</h2>
    <h3><a href=\#top>Click here</a> for the top of the page</h3>
    From Click here only
                                                            1
                             Hyperlink
  To internal anchor
                                                            1
</body>
```

</html>

Page 14	Mark Scheme	Syllabus	Paper
	Cambridge IGCSE – October/November 2016	0417	03

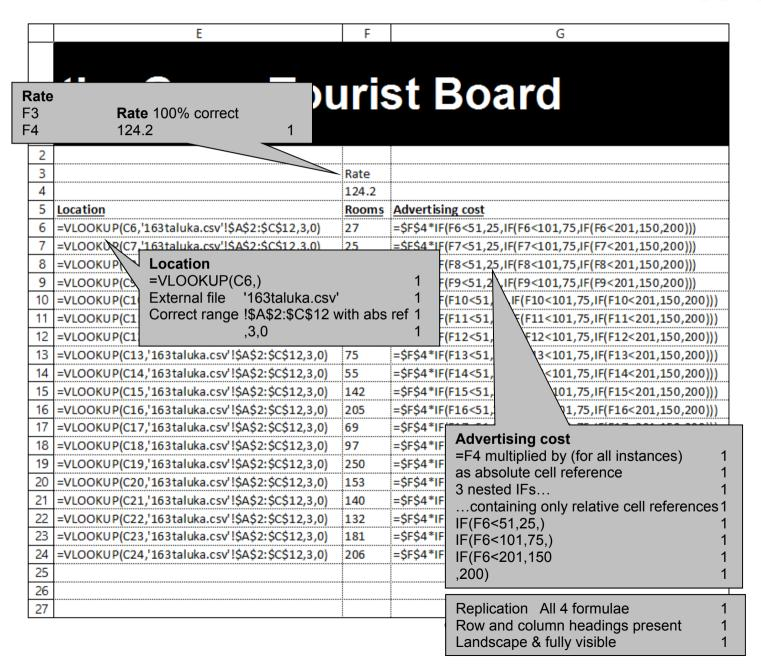
Header - Automated filename with file path on right

D:\CIE\0417\2016\2016_11_0417_3\worked\163_ZZ999_999.xlsx



Page 15	Mark Scheme	Syllabus	Paper
	Cambridge IGCSE – October/November 2016	0417	03

 $C:\Users\Graham\Desktop\2016_11_0417_3\worked\a163_ZZ999_9999.xlsx$

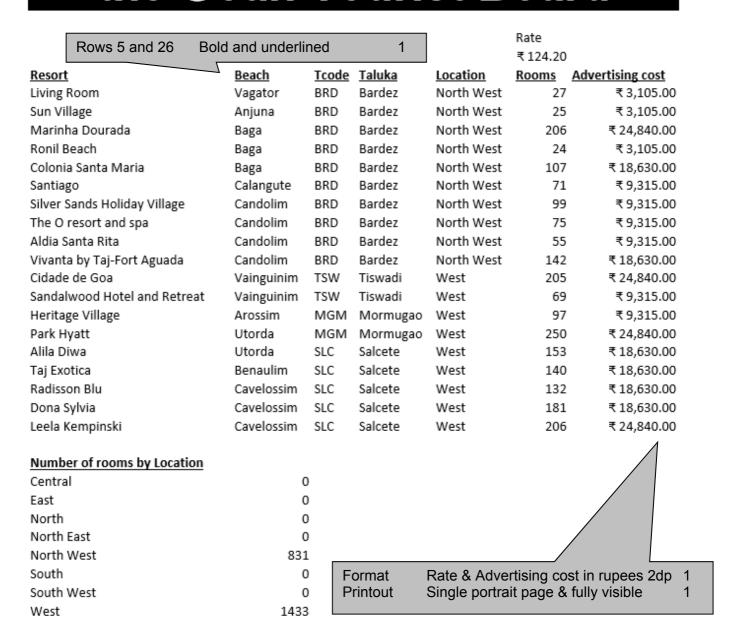


Page 16	Mark Scheme	Syllabus	Paper
	Cambridge IGCSE – October/November 2016	0417	03

Cell A1	Text 100% accurate	1
	White text, 36 point font	1
	Black background	1
	Sans-serif font	1
	A1 to G1 merged & centre aligned	1
	Heading fully visible (can be wrapped)	1

9999.xlsx

Hothouse Design costs for the Goan Tourist Board



Page 17	Mark Scheme	Syllabus	Paper
	Cambridge IGCSE – October/November 2016	0417	03

C:\Users\Graham\Desktop\2016_11_0417_3\worked\a163_ZZ999_9999.xlsx

Hothouse Design costs for the Goan Tourist Board

K	ate
₹	124.20

Resort	<u>Beach</u>	<u>Tcode</u>	<u>Taluka</u>	<u>Location</u>	Rooms	Advertising cost
Living Room	Vagator	BRD	Bardez	North West	27	₹3,105.00
Sun Village	Anjuna	BRD	Bardez	North West	75	₹9,315.00
Marinha Dourada	Baga	BRD	Bardez	North West	206	₹ 24,840.00
Ronil Beach	Baga	BRD	Bardez	North	24	₹3,105.00
Colonia Santa Maria	Baga	BRD	Bardez	vest	107	₹18,630.00
Santiago Sun Villa	ge Data cha	naed to	o 75 rooms	1	71	₹9,315.00
Silver Sands Holiday V Printout	•	_	age & fully \	visible 1	99	₹9,315.00
The O resort and spa	Candonin	טאם	Daruez	NOITH WEST	75	₹9,315.00
Aldia Santa Rita	Candolim	BRD	Bardez	North West	55	₹9,315.00
Vivanta by Taj-Fort Aguada	Candolim	BRD	Bardez	North West	142	₹18,630.00
Cidade de Goa	Vainguinim	TSW	Tiswadi	West	205	₹ 24,840.00
Sandalwood Hotel and Retreat	Vainguinim	TSW	Tiswadi	West	69	₹9,315.00
Heritage Village	Arossim	MGM	Mormugao	West	97	₹9,315.00
Park Hyatt	Utorda	MGM	Mormugao	West	250	₹ 24,840.00
Alila Diwa	Utorda	SLC	Salcete	West	153	₹ 18,630.00
Taj Exotica	Benaulim	SLC	Salcete	West	140	₹18,630.00
Radisson Blu	Cavelossim	SLC	Salcete	West	132	₹18,630.00
Dona Sylvia	Cavelossim	SLC	Salcete	West	181	₹18,630.00
Leela Kempinski	Cavelossim	SLC	Salcete	West	206	₹24,840.00

Number of rooms by Location

Central	0
	_
East	0
North	0
North East	0
North West	881
South	0
South West	0
West	1433